Mississippi State University

A Summary of Student Engagement Results

Student engagement represents two critical features of collegiate quality. The first is the amount of time and effort students put into their studies and other educationally purposeful activities. The second is how institutional resources, courses, and other learning opportunities facilitate student participation in activities that matter to student learning. NSSE surveys undergraduate students in their first and final years to assess their levels of engagement and related information about their experience at your institution.

Comparison Group

The comparison group featured in this report is

SE Land grants

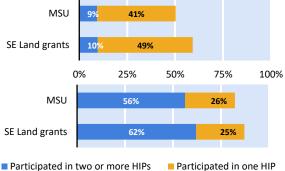
See your Selected Comparison Groups report for details.

This Snapshot is a concise collection of key findings from your institution's NSSE 2023 administration. We hope this information stimulates discussions about the undergraduate experience. Additional details about these and other results appear in the reports referenced throughout.

Engagement Indicators Sets of items are grouped into ten				Your students compared with SE Land grants		
Engagement Indicators, organized	Theme	Engagement Indicator		First-year	Senior	
under four broad themes. At right are summary results for your	Academic Challenge	Higher-Order Learning				
institution. For details, see your Engagement Indicators report.		Reflective & Integrative Learning		∇	∇	
		Learning Strategies		∇		
Key:		Quantitative Reasoning				
Your students' average was significantly higher (p < .05) with an effect size at least .3 in magnitude.	Learning	Collaborative Learning			Δ	
Your students' average was significantly △ higher (p < .05) with an effect size less than .3 in magnitude.	with Peers	Discussions with Diverse Other	ers	Δ		
No significant difference.	Experiences	Student-Faculty Interaction		∇		
Your students' average was significantly ∇ lower ($p < .05$) with an effect size less than .3 in magnitude.	with Faculty	Effective Teaching Practices				
Your students' average was significantly lower $(p < .05)$ with an effect size at least .3 in magnitude.	Campus Environment	Quality of Interactions			Δ	
		Supportive Environment		Δ	Δ	
High-Impact Practices						
Due to their positive associations	First-year					
with student learning and	Service-Lear	ning, Learning	MSU 9%	41%		
retention, certain undergraduate	•	and Research SE Land g	rants 10%	49%		
opportunities are designated "high-	w/Faculty	SE Land g	10%	49%		
impact." For more details and	Senior		0%	25% 50%	75% 1	

impact." For more details and statistical comparisons, see your High-Impact Practices report.

Service-Learning, Learning Community, Research w/Faculty, Internship, Study Abroad, and Culminating Senior Experience





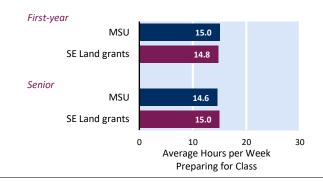
Mississippi State University

Academic Challenge: Additional Results

The Academic Challenge theme contains four Engagement Indicators as well as several important individual items. The results presented here provide an overview of these individual items. For more information about the Academic Challenge theme, see your *Engagement Indicators* report. To further explore individual item results, see your *Frequencies and Statistical Comparisons*, the *Major Field Report*, the *Online Institutional Report*, or the Report Builder.

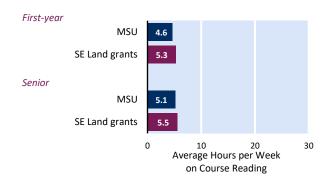
Time Spent Preparing for Class

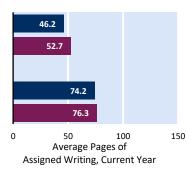
This figure reports the average weekly class preparation time for your students compared to students in your comparison group.



Reading and Writing

These figures summarize the number of hours your students spent reading for their courses and the average number of pages of assigned writing compared to students in your comparison group. Each is an estimate calculated from two or more separate survey questions.





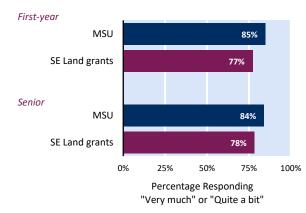
Challenging Students to Do Their Best Work

To what extent did students' courses challenge them to do their best work? Response options ranged from 1 = "Not at all" to 7 = "Very much."



Academic Emphasis

How much did students say their institution emphasizes spending significant time studying and on academic work? Response options included "Very much," "Quite a bit," "Some," and "Very little."





Mississippi State University

Item Comparisons

By examining individual NSSE questions, you can better understand what contributes to your institution's performance on the Engagement Indicators. This section displays the five questions^a on which your students scored the highest and the five questions on which they scored the lowest, relative to students in your comparison group. Parenthetical notes indicate whether an item belongs to a specific Engagement Indicator or is a High-Impact Practice. While these questions represent the largest differences (in percentage points), they may not be the most important to your institutional mission or current program or policy goals, or equally available to all students. For additional results, see your *Frequencies and Statistical Comparisons* report.

First-year

Highest Performing Relative to SE Land grants

Discussions with... People of races or ethnicities other than your own^b (DD)

Institution emphasis on studying and academic work^c

I feel valued by this institution (SB)

Institution emphasis on providing support for your overall well-being... (SE)

I feel like part of the community at this institution^h (SB)

Lowest Performing Relative to SE Land grants

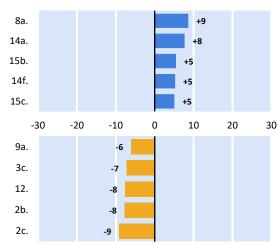
Identified key information from reading assignments^b (LS)

Discussed course topics, ideas, or concepts with a faculty member outside of class^b (SF)

About how many courses have included a community-based project (service-learning)?^e (HIP)

Connected your learning to societal problems or issues^b (RI)

Included diverse perspectives (...) in course discussions or assignments^b (RI)



Percentage Point Difference with SE Land grants

Senior

Highest Performing Relative to SE Land grants

Institution emphasis on encouraging contact among students from different backgrounds...^c (SE)

Quality of interactions with students^d (QI)

I feel like part of the community at this institution^h (SB)

reel like part of the community at this institution (SB)

Institution emphasis on providing support to help students succeed academically (SE)

Institution emphasis on studying and academic work^c

Lowest Performing Relative to SE Land grants

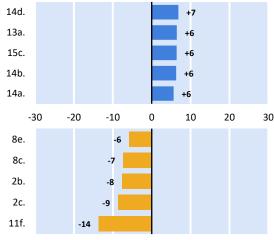
Discussions with...People with sexual orientations other than your own

Discussions with... People with religious beliefs other than your own^b (DD)

Connected your learning to societal problems or issues (RI)

Included diverse perspectives (...) in course discussions or assignments^b (RI)

Completed a culminating senior experience (...) (HIP)



Percentage Point Difference with SE Land grants

a. The items on this page come from the Engagement Indicators (EIs), High-Impact Practices (HIPs), Sense of Belonging (SB), the academic challenge questions on page 2, and four additional questions about effective teaching (new in 2021). Key to abbreviations for EI items: HO = Higher-Order Learning, RI = Reflective & Integrative Learning, LS = Learning Strategies, QR = Quantitative Reasoning, CL = Collaborative Learning, DD = Discussions with Diverse Others, SF = Student-Faculty Interaction, ET = Effective Teaching Practices, QI = Quality of Interactions, SE = Supportive Environment.

b. Combination of students responding "very often" or "often."

c. Combination of students responding "very much" or "quite a bit."

d. Rated at least 6 on a 7-point scale.

e. Percentage reporting at least "some."

f. Estimate based on the reported amount of course preparation time spent on assigned reading.

g. Estimate based on number of assigned writing tasks of various lengths.

h. Combination of students responding "strongly agree" or "agree."



Mississippi State University

How Students Assess Their Experience

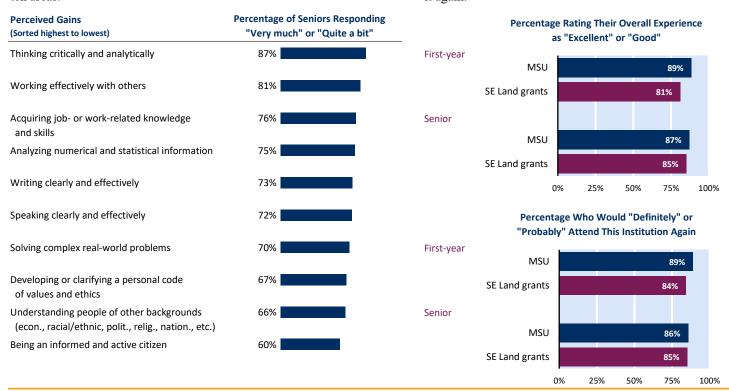
Students' perceptions of certain aspects of cognitive and affective development, as well as their overall satisfaction with the institution, provide useful evidence of their educational experiences. For more details, see your *Frequencies and Statistical Comparisons* report.

Perceived Gains Among Seniors

Students reported how much their experience at your institution contributed to their knowledge, skills, and personal development in ten areas.

Satisfaction with MSU

Students rated their overall experience at the institution, and whether or not they would choose it again.



Administration Details

Response Summary

	Count	Resp. rate	Female	Full-time
First-year	595	19%	59%	100%
Senior	1,055	20%	63%	89%

See your Administration Summary and Respondent Profile reports for more information.

Additional Questions

Your institution administered the following additional question set(s):

Mental Health & Well-being

See your Topical Module report(s) for results.

What is NSSE?

NSSE annually collects information at hundreds of four-year colleges and universities about student participation in activities and programs that promote their learning and personal development. The results provide an estimate of how undergraduates spend their time and what they gain from attending their college or university. Institutions use their data to identify aspects of the undergraduate experience that can be improved through changes in policy and practice.

NSSE has been in operation since 2000 and has been used at nearly 1,700 colleges and universities in the US and Canada. More than 90% of participating institutions administer the survey on a periodic basis.

Visit our website: nsse.indiana.edu

Prepared 2023-08-14 IPEDS: 176080